











# Relationship between sexual sphere, cystocele and urethral prolapse

García-Gómez F¹, Noya-Mourullo A¹, Rocha-de-Lossada A¹, Urrea-Serna C¹, Gómez-Aristizábal A¹, Arqued-Sanagustín J¹, Herrero-Polo M¹, Heredero-Zorzo Ó¹, Coderque-Mejía MP¹, Hernández-Sánchez T¹, Martín-Parada A¹, Palacios-Hernández A¹, Eguíluz-Lumbreras P¹, Tinajas-Saldaña A¹, Herrera-Puerto J¹, García-García J¹, Cañada-de-Arriba F¹, Padilla-Fernández B², Núñez-Otero J³, Márquez-Sánchez MT⁴, Flores-Fraile J⁴, Márquez-Sánchez G⁴, Castro-Díaz DM², Lorenzo-Gómez MF¹

- Dept of Urology. Hospital Universitario de Salamanca (Spain). Dept of Surgery. Universidad de La Laguna (Spain).
- Dept. of Urology. Complexo Hospitalario Universitario de Santiago de Compostela (Spain).
  Dept of Surgery. Universidad de Salamanca (Spain).

17 patients

### INTRODUCTION

Urethral prolapse affects women of any age, but cystocele appears in more advanced ages.

Both disorders have a negative impact in the sexual sphere of our patients.

The aim of this study is to identify the factor affecting sexual sphere in patients with urethral prolapse with/without cystocele.

#### **MATERIAL AND METHODS**

Study design: Retrospective, observational.

Study period: 17/10/2000 - 15/04/2021

Inclusion criteria: female adult patients who have undergone surgery for urethral prolapse.

Groups: GF: Feeling vaginal bulge: GNF: No bulge sensation.

Variables: Age at surgery, BMI, concomitant disorders and drug treatment, toxic habits, medical and surgical background, gynaeco-obstetric history; health status defined by the American Society of Anaesthesiologists (ASA) Physical Status Classification System, reason for consultation, time between diagnosis and surgery, functional results: SF-36 quality of life questionnaire, urinary incontinence, bulge sensation, bleeding, dyspareunia, urinary urgency and/or frequency.

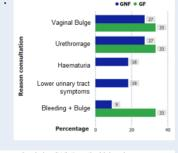
Statistics: Descriptive, hypothesis contrast and multivariant analysis (logistic regression).

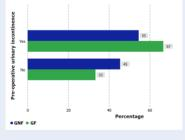
## **RESULTS**

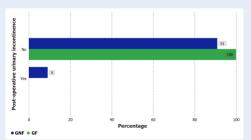
Mean age was 70.41 years. Mean BMI was 23.67, greater in GF (p= 0.027). Mean follow-up time was 231.58 days, without differences between groups. A higher frequency of depression and dyslipidaemia, as well as a higher ASA score, were found in patients in GF.

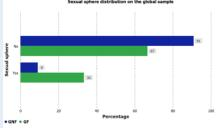
Urethral bleeding was the most common reason of consultation.

No relationship between ECOG score, concomitant disorders or treatments, toxic habits, pathology results or surgical technique's variables.

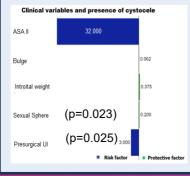


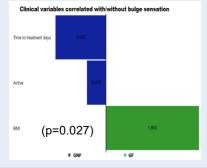


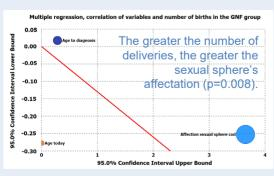




Multivariate analysis: Logistic regression and multiple regression.







## **CONCLUDING MESSAGE**

The affectation of the sexual sphere due to urethral prolapse is directly associated with concomitant cystocele and urinary incontinence before surgical correction of urethral prolapse.